NeoBuild Technical Notes



Report Title:

The effect of lip-cut on floor joist deflection

Discipline:	
LGS	
D. (
Date: 2023.05.20	
Provided By:	
NeoBuild Engineering	

- The information contained in this technical report is provided as a resource for our factory website
 visitors. While we strive to ensure the accuracy and reliability of the information presented, we cannot
 guarantee its completeness or suitability for any particular purpose. The content is subject to change
 without notice.
- This technical report and its contents are the property of NeoBuild and are protected by copyright laws. No part of this report may be reproduced, distributed, or transmitted in any form or by any means, including photocopying, recording, or other electronic or mechanical methods, without the prior written permission of NeoBuild.

Technical report title:	The effect of lip-cut on floor joist deflection	
Discipline:	☑LGS □FRW □RCS □HRS ☑RDD □GMD	

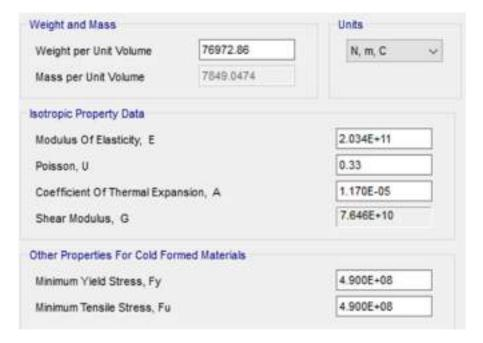
1. Purpose

The purpose of this report is to investigate the effect of chord lip-cut on the total deflection of floor joists.

2. Material & sections

2.1. Material

The material type for the LC section is G550 and has the following specifications:



2.2. Section

Section are defined as follows:

- Full section of LC70x35x0.75
- The same section without lip

The specifications of the sections are as follows:

Technical report title:	The effect of lip-cut on floor joist deflection	
Discipline:	☑LGS □FRW □RCS □HRS ☑RDD □GMD	



3. Floor joist specifications

The specifications of Joist are as follows:

• Joist span: 4500 mm

Joist height: 400 mm

Joist spacing: 450 mm

• Min web spacing: 55 mm

Max web spacing: 500 mm

• First web: start from the top

• End web state: double web

Note1: The lip-cut is considered as the real situation. In the longer distance between web elements, full-section is considered.

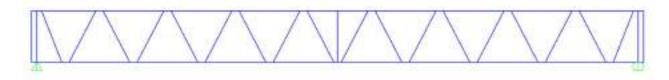


Figure 3.1. Joist schematic

Technical report title:	The effect of lip-cut on floor joist deflection	
Discipline:	☑LGS □FRW □RCS □HRS ☑RDD □GMD	

4. Loading

In order to obtain the joist deflection, a 2.0kPa load is considered on the floor. It should be noted that the quantity of the load does not matter since the aim of the study is to compare the results and the analysis procedure is considered as linear.

5. Result

The results obtained from the analysis are presented below:

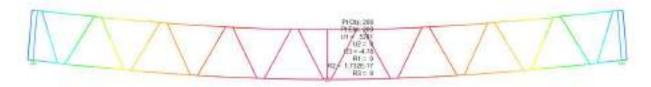


Figure 5.1. Normal joist - deflection = 4.78mm

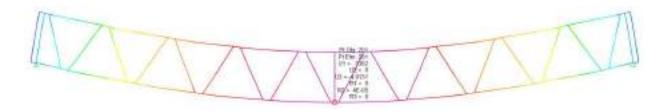


Figure 5.2. Joist including lip-cut - deflection = 4.91mm

SECTION	DEFLECTION
LC70 normal	4.78
LC70 without lips	4.91
difference	2.72%

The results show that cutting the lips of the LC-section will increase total deflection of the joist about 2.7%.